

OIPI Statewide Transportation Planning (STP) Updates

OIPI-VDOT-DRPT-MPO Quarterly Coordination Meeting

Jitender Ramchandani, AICP, PMP
Office of Intermodal Planning and Investment

September 8, 2021

















TODAY'S PRESENTATION: PURPOSE

- VTrans
 - Long-term Risk & Opportunity Register
 - Strategic Actions
- Datasets for stakeholders

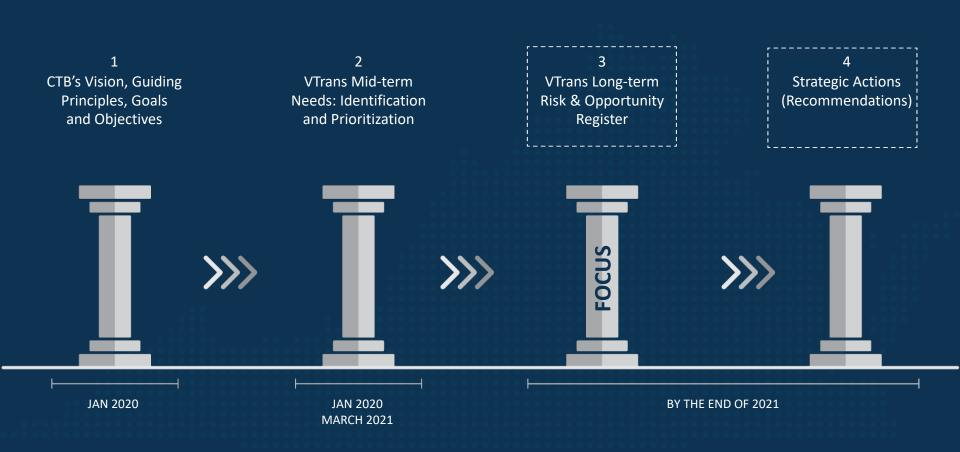
- Growth and Accessibility Planning (GAP) Technical Assistance Program
 - Application Intake
- Upcoming Outreach and Engagement Opportunities+







COMPONENTS OF VTRANS





LONG-TERM RISK REGISTER: DRAFT POLICY FRAMEWORK

STEP 1 IDENTIFY MEGA- & MACROTRENDS

STEP 2 IDENTIFY SURROGATES FOR CTB GOALS

STEP 3 ESTIMATE IMPACTS OF MACROTRENDS ON SURROGATES

DEVELOP VTRANS LONG-TERM RISK & OPPORTUNITY REGISTER

STEP 5 TRACK MACROTRENDS FOR ANNUAL REPORTING








MACROTREND Floodi

- Sea-level Rise
- Storm Surge
- Inland/Riverine Flooding













IMPACT OF CLIMATE PATTERNS /
GREENHOUSE GAS EMISSIONS

MACROTREND



Increase in Flooding Risk

- Sea-level Rise
- Storm Surge
- Inland/Riverine Flooding

TECHNOLOGICAL ADVANCEMENTS



Adoption of Highly
Autonomous
Vehicles



Adoption of Electric Vehicle



Growth in Shared Mobility

CHANGE IN CONSUMPTION PATTERNS



Growth in E-commerce



Automation of Production and Services

SOCIO-DEMOGRAPHIC / EMPLOYMENT CHANGES



Increase in Workplace Flexibility

Growth of



Professional Service Industry



Growth of the 65+ Cohort



Population and Employment Shift



Increase in flooding risk impacts CTB Goal D which focuses on proactive system management.

GOALS

SURROGATES FOR CTB GOALS

\$	Economic Competitiveness and Prosperity	Vehicle Miles Traveled (VMT)
B	Accessible and Connected Places	Number of Non-SOV Mode Trips
	Safety for All Users	Number of Crashes Involving Fatalities and Serious Injuries
	Proactive System Management	Roadways At Risk from Flooding
	Healthy Communities & Sustainable Transportation Communities	Tailpipe Emissions

Step 3 quantifies <u>cumulative</u> impacts of Macrotrends on Surrogates for CTB Goals

Example:

- Impacts of macrotrends on Vehicles Miles Traveled (VMT)
- Impacts of macrotrends on safety



Data and infographics will be available on InteractVTrans, Data Explorer for printing and download.

EXAMPLE

#	Nature	Description of Risk/Opportunity	Impact on Transportation				Proximity	Priority	
			Goal A	Goal B	Goal C	Goal D	Goal E		
1	Risk	A large number of state's roadways are at risk from flooding	. 33			High		Mid-term	
2	Opportunity	(Proactively) eliminate or mitigate identified flooding risks				High	:-	Mid-term	
3	Risk	Several unknown and unquantified flooding risks might be present				Medium		Long-term	
4	Risk	Impacts of increased flooding risk are disproportionately higher for certain areas and populations		Medium		Medium		Long-term	
5	Opportunity	Increase state's preparedness to address other macrotrends associated with climate patterns megatrend				Low		Mid-term	9 9 9 9

Resources:

- VTrans Trend Analysis Webinar 2
- VTrans Vulnerability Webpage

VTRANS MACROTREND

VTRANS TREND TRACKERS



- Number of directional miles at risk from sea level rise
- Number of directional miles at risk from storm surge
- Number of directional miles at risk from inland/riverine flooding
- Market Penetration of Highly Autonomous Vehicles*
- Attitude and Preferences for Adoption of Highly Autonomous Vehicles*
- Market Penetration of Electric Vehicles*
- Attitude and Preferences for Adoption of Electric Vehicles*
- Access to Shared Mobility Services*
- Utilization of Shared Mobility Services by Type*
- Number of Warehouse and Distribution Centers
- Square Footage of Warehouse and Distribution Centers
- Share of E-commerce Sales (Business-to-business, business-to-customers)



VTRANS MACROTREND

VTRANS TREND TRACKERS



- Value output of 3D Printing
- Number of short-range drone deliveries
- Number of long-range drone deliveries
- Number of Workers with Workplace Flexibility*
- Utilization of Workplace Flexibility*






- Number of Virginias Age 65 or higher
- Share of Age 65+ Cohort
- VTrans Land Use Vitality Index
- Population

- Employment
- Income



LONG-TERM RISK REGISTER: MORE INFORMATION

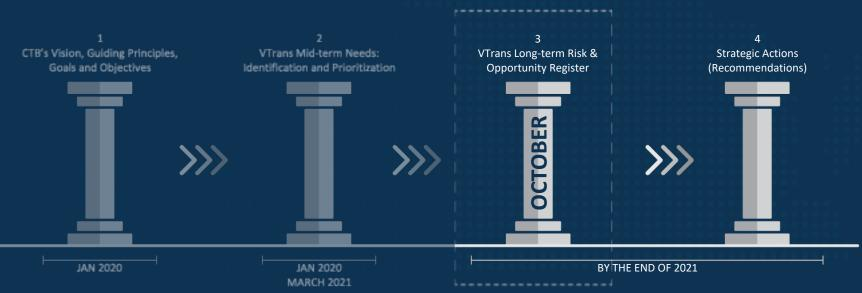
- More information (<u>Webpage</u>)
- The VTrans Policy Guide has been updated to include Chapter 6 for the draft policy.



LONG-TERM RISK REGISTER: NEXT STEPS

Schedule

- Presentations at CTB Workshops in September and October
- Request for Action in December



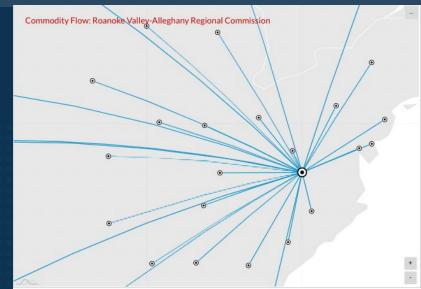
STRATEGIC ACTIONS: NEXT STEPS

- Actions to advance CTB goals, address needs and priorities and address identified long-term risks and opportunities.
- Schedule
 - Presentation at CTB Workshops in October
 - Request for Action in December



DATASETS FOR STAKEHOLDERS: FREIGHT

- Freight Origin-Destination and Commodity Flows
 - Available for MPOs, PDCs, and Construction Districts
 - Available to view and download <u>here</u>



Fourses Transparch (Touck Data) Surface Transpartation Board (STR) (Ball Data

This origin-destination map shows top 30 locations matching your current filter settings. Note that wordcloud for commodities cannot be shown for rail mode at smalle geographies such as PDC and Construction District levels.

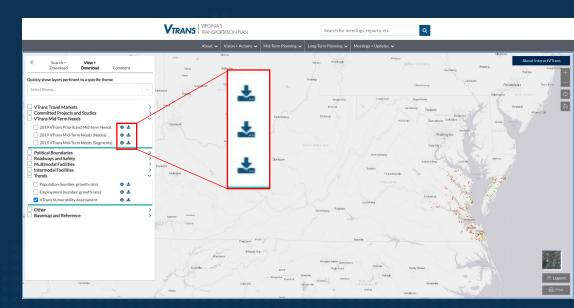
Download PDF: Metadata-Commodity Flow





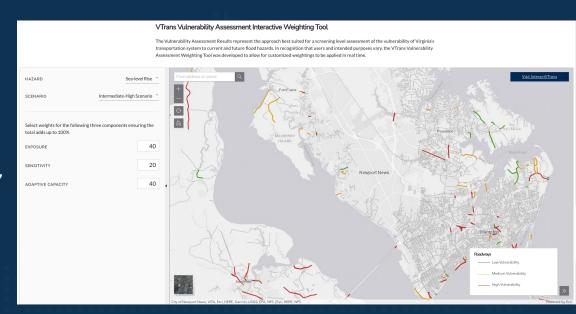
DATASETS FOR STAKEHOLDERS: DOWNLOAD FUNCTION

- Datasets Available to view and download <u>here</u>
 - Examples:
 - Vulnerability Assessment (Sea level rise, Storm Surge, Inland/riverine flooding)
 - VTrans Mid-term Needs
 - VTrans Mid-term Prioritized Needs




DATASETS FOR STAKEHOLDERS: DOWNLOAD FUNCTION

- Interactive Weighting Tool for Vulnerability Assessment
 - Available <u>here</u>
 - Modify weighting for exposure, sensitivity, and adaptive capacity



GROWTH AND ACCESSIBILITY PLANNING (GAP) PROGRAM: CONTEXT


- GAP Technical Assisstance Program was launched FY21 and provides planning related technical assistance.
- FY22 Application Intake
 - September 1 November 2, 2021
- More Information
 - FY22 GAP Program Guidance
 - GAP-TA Webpage





Outreach and Engagement

- Webinar: VTrans Long-term Risk & Opportunity Register (Registration link)
- Webinars: Growth and Accessibility Planning (GAP) Technical Assistance
 - Webinar 1: Registration link
 - Webinar 2: Registration link
 - Both will have identical content.



CONTACT INFORMATION

- Jitender Ramchandani
 - Jitender.Ramchandani@oipi.virginia.gov
 - **804.489.4295**
- Kathryn Schwing
 - kathryn.schwing@oipi.virginia.gov
 - **804.786.2362**
- Chris Wichman
 - chris.wichman@oipi.virginia.gov
 - 804.316.4278

